但但但法使










GET LOST, AND ENJOY THE MOMENTS.

BELOW IS OUR SPRING 21 DROP 2 COLLECTIVE OFFERING. WE HOPE WITHIN IT; YOU FIND DECKS, WHEELS, AND TRUCKS THAT INSPIRE AND, IN SOME SMALL WAY, HELP YOU GET LOST IN THE MOMENTS.

THANK YOU FOR ALLOWING US TO BE A PART OF YOUR RIDE.

IT MEANS THE FUCKING WORLD TO US.

-DLX-



BRYCE WONG GUEST ARTIST SERIES

Bryce Wong is a skateboarder and artist from Southern California, now residing in Portland, OR. Ishod and Mason are fans of his work and he hooked up an amazing series for them. Thanks, Bryce!







ishod

8.06 x 31.5 - 14 wb FULL S-E SHAPE

Assorted veneers showing through graphic

mason

8.38 x 32.25 - 14.5wb
Assorted veneers showing through graphic

team

8.75 X 32.5 - 14.62wb

ishod wair

You just got handed the keys to Ishod's garage, with permission to scratch 'em up. **ISHOD WAIR IISHOD WAIR** ISHOD WAIR I ISHOD WAIR (SHOD) = REAL REAL REAL REAL REAL TWIN TALL OD'S TWIN 74 $8.0 \times 31.5 - 14.3 \text{ wb}$ TWIN TAIL 8.5 x 32.2 - 14.5 wb 8.3 x 31.9 - 14.4 wb TWIN TAIL TWIN TAIL - SLICK 8.25 x 31.8 - 14.33 wb

Ishod's Signature Symmetrical Twin Tail Design - meant to be skated in either direction. Just throw down and enjoy the ride, no need to overthink it.

TWIN TAIL

The Exact Board Ishod Skates

Series



zion

8.5 x 32.25 - 14.38 wb

FULL S-E SHAPE
Sky Blue Veneer Bottom Ply



chima

8.06 x 31.8 - 14.38 wb Sunset Teal Veneer Bottom Ply

kyleRATS

Guest Art by Mister Tucks


A new design by Mister Tucks, whipped up for Kwalks and all the skate rats out there.





mason EYES

8.28 x 31.7 - 14.12 wb



busenitz TOGETHER Plot twist... cat legs.

8.25 x 32 - 14.38 wb

DONNELLY REAL

jake BURNING D.A.D.S.

Art By David Eoannou From Mom's Skate Shop in Buffalo N' 8.5 x 31.85 - 14.25 wb We can't spill
the beans on our
next Pro from the
Spring 1 Mystery
Prebook just yet...
but their next
board is sick!

Guess you'll have to trust us again...

PRO ONE-OFF

8.25 x 32 - 14.38 wb



team CLASSIC O

Pearlescent Ink Accents on black and white color ways only



SKATEBOARDS

8.25 x 32 w/14.28 wb

w/14.38 wb



8.38 x 32.25 w/14.5 wb



 8.5×31.85 w/14.25 wb

PRICE POINT e Wall

DOVES

Renewal Construction utilizes a low waste method - producing a high quality board you can trust for less. Guaranteed to be a good

Custom Pearlescent Accent Patterns



8.06 x 31.8 w/14.38 wb



8.25 x 32 w/14.38 wb




8.5 x 32.25 w/14.38 wb



ABBAMO WERE BACK ZOZI - DELIVERY Z

yourse ustening to walt s. Em coming at you LIVE FROM OUR SECRET LAIR IN MONS BASEMENT




ANTIHERO BROADCASTING CO.


PRO SERIES



RANEY BERES
8.06 X 31.8 / 14.38 WB




JOHN CARDIEL 8.62 X 32.25 / 14.5WB (CARDI-HELLATIGHT CONST.)



GRANT TAYLOR 8.25 X 32 / 14.38WB



'SHOW PIGEONS' PRO SERIES TODD



8.38 X 32.25 14.5WB

8.5 X 31.85 14.25WB

8.06 X 31.8 14.38 WB

OUR 10 FD 15 to Put out A JEFF BOARD HOPEFULLY EVERY SEASON, DEPENDING ON CONNECTING WITH THE RIGHT ARTISTS & THE RIGHT IDEAS, to HONOR HIS MEMORY & PAY TRIBUTE to ALL HE MEANT to

THE RELEASE OF THIS BOOMS WILL COINCIDE WITH HIS BIRTHMAY AND A SIX STAIR LOVE LETTER to THE MAN HIMSELF IN APRIL

FROM LEMONS WE MAKE LEMONADE.



this first BOARD IS DONE BY FRIEND & CLOSE COLLABORATOR CHRISTIAN COOPER



AUSTIN KANFOUSH 8.25 X 32 / 14.38WB 'CANNED CRETE' ONEOFF



GRIMPLE STIX HEWITT/GERWER TANDEM PRO MODEL



8.5 X 31.85 / 14.25WB



9.0 X 32.5 / 15.0 WB







BRIAN ANDERSON GRIMPLE GUEST BOARD



... AND NOW A WORD FROM OUR SPONSOR RUDYNAISE

'COPIER EAGLE' PRICEPOINTS



7.75 X 31.25 / 14WB



8.06 X 31.8 / 14.38 WB



8.25 X 32 / 14.38WB



8.5 X 32.18 / 14.28WB

CLASSIC EAGLES

9 X 33.25 15.02 W B



8.75 X 32.5 14.62 WB



8.5 X 31.85 14.25WB



8.38 X 32.25 14.5WB



8.25 X 32 14.38WB







GO FAST!

GET STRAIT,

KEED SECRET

8.25×32 14.38WB

RAY
MONDRIAAN




 8.5×31.85 14.25WB

MANDERSON

STRANTH'S AND WEAKNESS'S THE STRONG WILL REMAIN SI EARTH Witch WILL BE KNOWH HELL RNDERSON traked

8.25 x 32 14.38 wb

SANDOVAL FUNNIE BAROLES



8.38 × 32.25 14.5 wb

SEBO DRIED OUT

MORREST SAGITARIUS




8.06 × 31.8 14.38 WB SUBTLE EMBOSSED FLOWER PATTERN



8.5 x 32.18 14.38wb

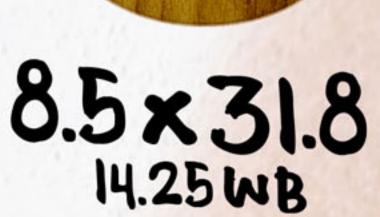
CROMER

GONZ SWEATPANTS



8.38 x 32.25 14.5 wb







9.81× 32.06
14.37WB

BOTH HAVE ASSORTED VENEERS

KEE SLICKS

BOTH BOARDS HAVE MINIMAL GRAPHICS WITH FLOWER EMBOSSED SLICK BOTTOM



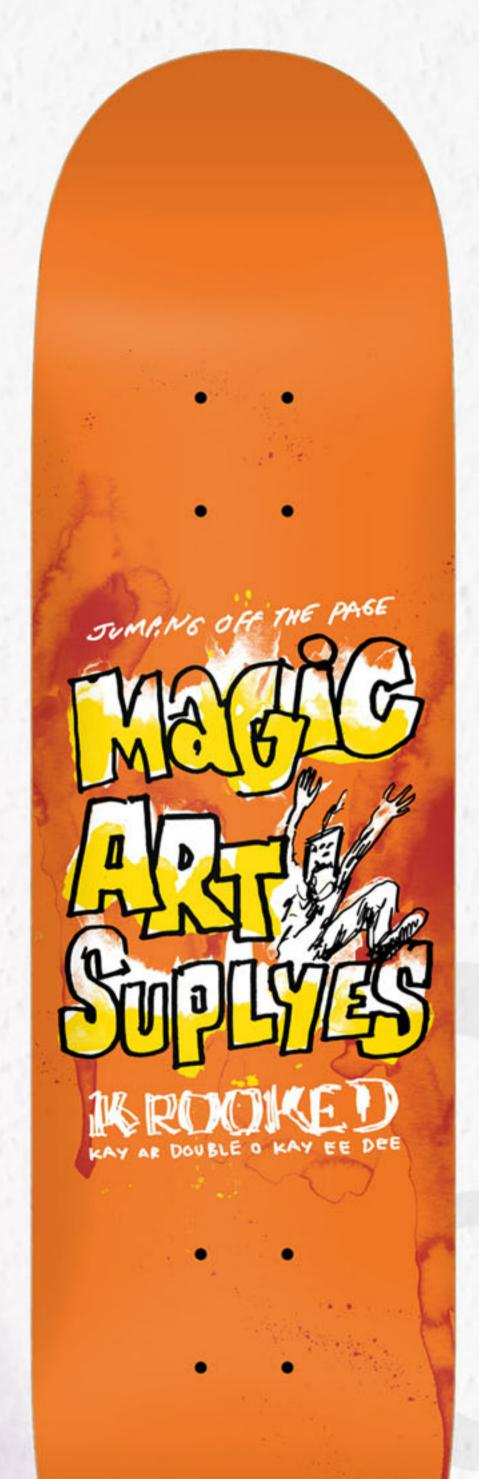


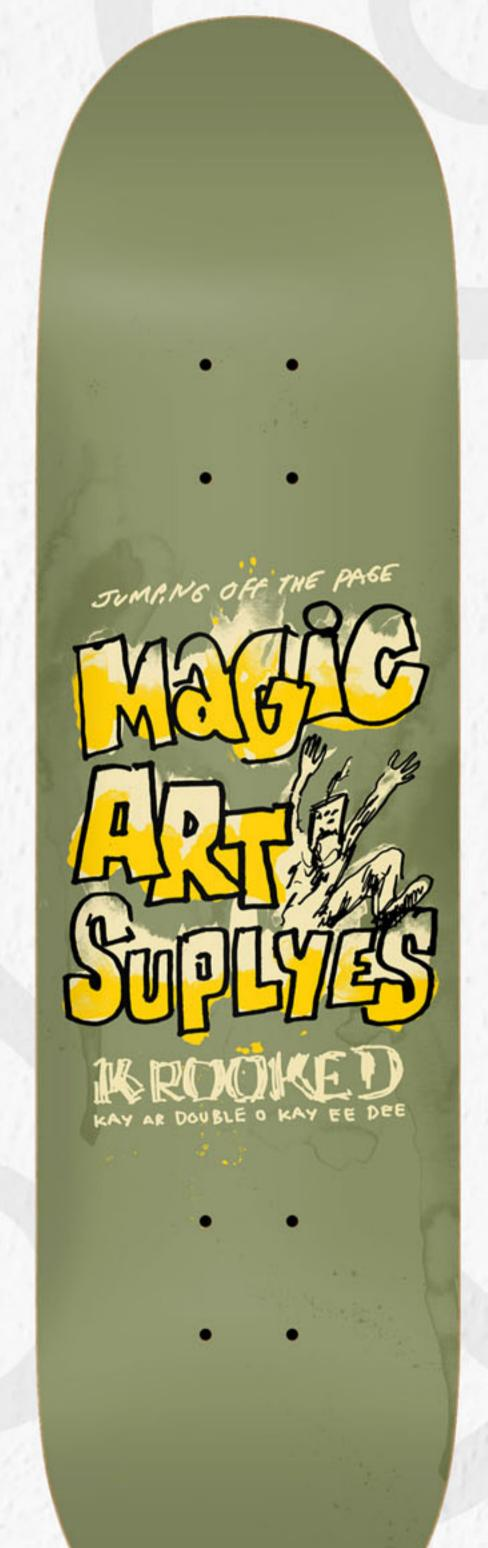
8.25 x 32 - 14.38 WB

8.5 x 31.85 - 14.25 wb

MAGIC ART SUPPLIES







8.06×31.8 14.38 wb 8.38 x 32.25 14.5 wb

8.75×32.5 14.62 WB

TEAM STYLE FLOWERS ALL HAVE ASSORTED VENEERS



7.75×31.25 14WB



8.25 x 32 14.38 WB



8.5 x 31.8 14.25 WB

TEAM EYES

ALL HAVE ASSORTED VENEERS



8.06×31.8 14.38 wb



8.38 x 32.25 14.5 wb



8.75×32.5 14.62 WB

FLOWERS



8.06×31.8 14.38WB



8.38 × 32.25 14.5 WB




8.5 × 32.2 14.38 WB

ZINGER ZAGGER ZOGGER ALL HAVE ASSORTED VENEERS



ZIP ZINGER 7.75×30 14.31 WB



ZIG ZAGGER 8.62×32.18 14.68 WB



ZIP ZOGGER 10.75×30 14.3 WB



MILES SILVAS IOI DURO HARDER * FASTER PROFILE FOUR







F4/101DU CLASSIC SHAPE NATURAL - 52, 53, 54MM

PEORO DELFINO 99 Pro FORMULA FOUR Pro FORMULA FOUR



F4/99DU CLASSIC SHAPE NATURAL - 54, 55MM

TRIPPY SUIRL RADIALS FORMULA FOUR



FULL RIDING SURFACE ROUND EDGE DESIGN FOR CONTROL, SPEED AND RESPONSIVE SLIDE



F4/99DU RADIAL SHAPE BLACK - 52, 53, 54MM

TEAM COLOR-UP SWIRL Conical Full



CONTROL AND LASTING SPEED EVERYWHERE.

F4/99DU **CONICAL FULL SHAPE** NEON GREEN/BLACK SWIRL 53, 55MM



FLORAL SWIRL Classic FORMULA FOUR





F4/99DU CLASSIC SHAPE NATURAL - 52, 54MM

FLORAL BICHEAD 99 Sonical Fil SHAPE - HAND CUT FOR QUICK RESPONSE AND LESS WEIGHT.



F4/99DU **CONICAL SHAPE** NATURAL - 54, 56MM

FORMULA FOUR 97 DURO UNBEATABLE LASTING SOFTER PERFORMANCE



Conical Full

F4/97DU CONICAL FULL SHAPE NATURAL - 54, 58MM



* FORMULATED FOR A SOFTER, FASTER RIDE * UNMATCHED FLATSPOT RESISTANCE * DESIGNED FOR EVERY SPOT * GRIPS OR SLIDES WHERE YOU NEED IT * 100% TRUE PERFORMANCE URETHANE

FORTULA FOUR OB. CIESSICS

* * *

9 9

DURO

LASTING * CONTROL

* WIDER RIDING SURFACE * CUTAWAY SHAPE

★ FORMULA FOUR ★ RIDE THE FIRE



CLASSIC SHAPE

NATURAL - 53, 54MM





F4/99DU OG CLASSIC SHAPE NATURAL - 52, 53, 55MM



★ 100% TRUE PERFORMANCE URETHANE

* THE #1 SHAPE IN SKATEBOARDING WORLDWIDE - PROVEN FOR SPEED AND CONTROL



CLASSIC SHAPE WHITE - 52, 53, 54, 56MM

CLASSIC BIGHEAD EDITION

A TRUE 99 DUROMETER WHEEL WITH A SLIGHTLY WIDER PROFILE AND RIDING SURFACE THAN SPITFIRE CLASSICS.



CLASSIC 99DU BIGHEAD SHAPE WHITE - 52, 53, 54MM





FOUR THE #1 SHAPE IN SPROVEN FOR

THE #1 SHAPE IN SKATEBOARDING WORLDWIDE PROUEN FOR SPEED AND CONTROL.





FORTULA FOUR SURGE LASTING & CONTROL

sonical

A TRUE PERFORMANCE CONICAL SHAPE - HAND CUT FOR QUICK RESPONSE AND LESS WEIGHT.



F4/99DU CONICAL SHAPE NATURAL - 52, 54MM

Conical Full

WIDER RIDING SURFACE AND CUTAWAY DESIGN FOR UNMATCHED CONTROL AND LASTING SPEED EVERYWHERE.



F4/99DU CONICAL FULL SHAPE NATURAL - 52, 53, 54MM

SPRINGE DROP 2 THE CONTROL CONTROL CONTROL CONTROL

SHANE O'NEILL SPRO COMMODORE

- FORGED POLISHED BASEPLATES
- PREMIUM GRADE HOLLOW KINGPINS
- WHITE 90DU THUNDER BUSHINGS



EXTRACTION OF AN AND SERVICE OF THE PROPERTY O

TYSON PETERSON SPRO STAMPED SERIES

- CUSTOM STAMPED GRENADE POLISHED HANGER
- POLISHED OG TEAM BASEPLATES
- WHITE 90DU THUNDER BUSHINGS



TEAMEDITIONS



O) BIF CEAL LIGHTS

- RAW HANGERS WITH BLACK CUSTOM FORGED BASEPLATES
- PREMIUM GRADE HOLLOW KINGPINS
- BLACK 90DU THUNDER BUSHINGS





AVAILABLE IN

145-147-148-149-151-161

TEAN SEDITIONS

THE ORIGINAL TEAM DESIGN
- LIGHTWEIGHT & ULTRA RESPONSIVE
- UNMATCHED BOARD CONTROL
AND STRENGTH





· LIGHTS

- PREMIUM GRADE HOLLOW KINGPINS
CUSTOM FORGED ALUMINUM BASEPLATES



HOLLOW LIGHTS

LESS WEIGHT - MORE STRENGTH
- PREMIUM GRADE HOLLOW KINGPINS
- EXTRA STRONG REINFORCED HOLLOW AXLES
- CUSTOM FORGED ALUMINUM BASEPLATES








NAX ASIMINI





MAX GERONZI PRO EDITIONS





- POLISHED HANGER
- POLISHED BASEPLATE
- RED BOTTOM BUSHING AND BLUE TOP BUSHING
- 5.2 HI, 5.8

AWAKE LTD PHILLY SANTOSUOSSO TEAM EDITIONS





- POLISHED HANGER
- POLISHED BASEPLATE
- CLEAR RED BUSHINGS
- 5.2 HI, 5.6, 5.8

WHITE LIGHTNING II TEAM EDITIONS





- MATTE WHITE HANGER & BASEPLATE
- WHITE BUSHINGS
- 5.0 LO, 5.2 HI, 5.6

ANODIZED V-HOLLOWS







POLISHED

